



Knoll Saarinen Knoll RL11 Tri-Oval Table **Executive Arm Chair**

Knoll Saarinen Knoll Reception Area

2128 Typical

FUNDRAISING MERCHANDISE PROCESSING AREA

Womb Chair



Knoll Rockwell Unscripted **Knoll Saarinen** Lounge Seating Side Table



LOBBY



- PUBLIC SPACE

PRIVATE SPACE

Knoll ReGeneration Knoll MultiGeneration Light Task with Arms





CLASSROOM

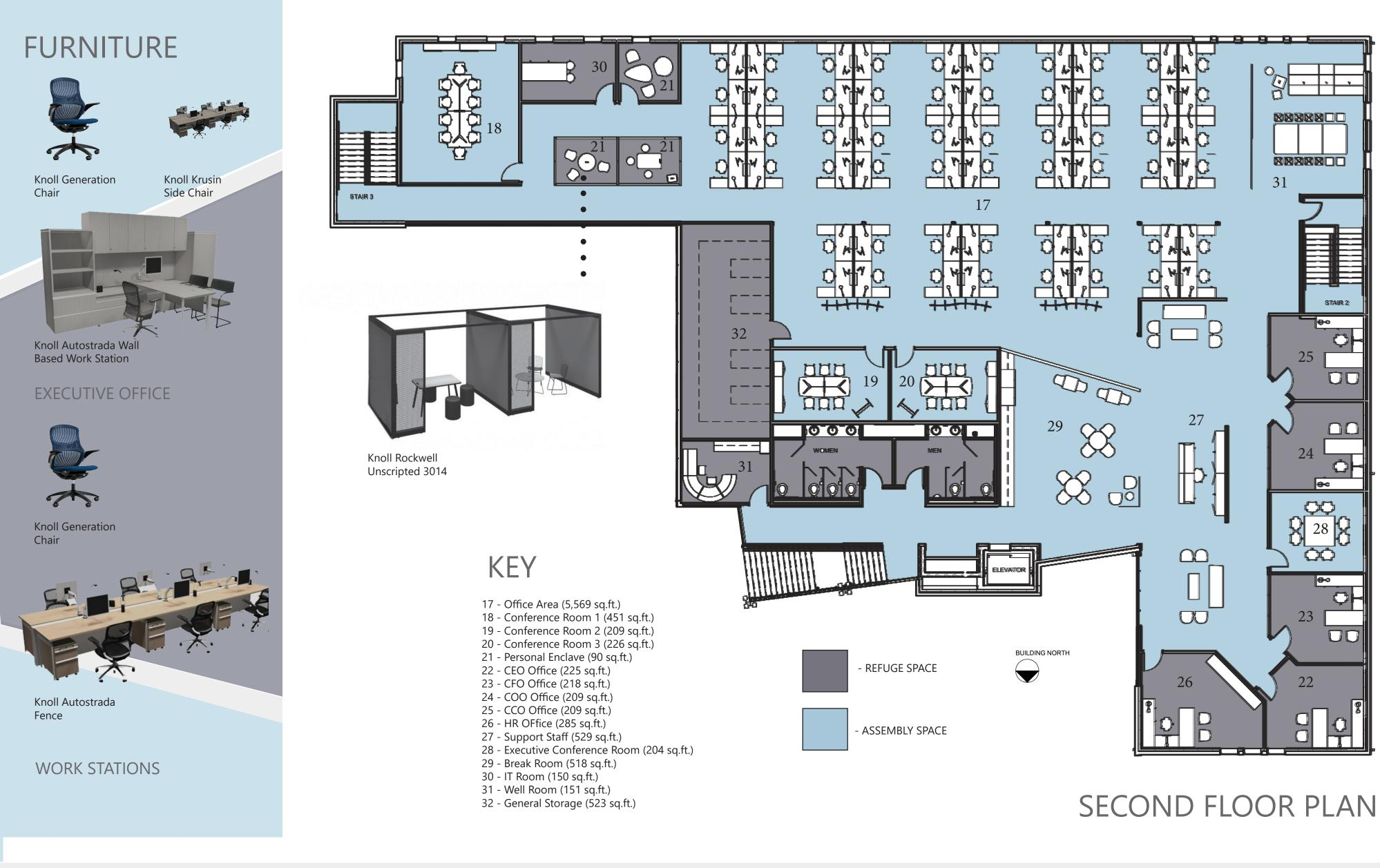


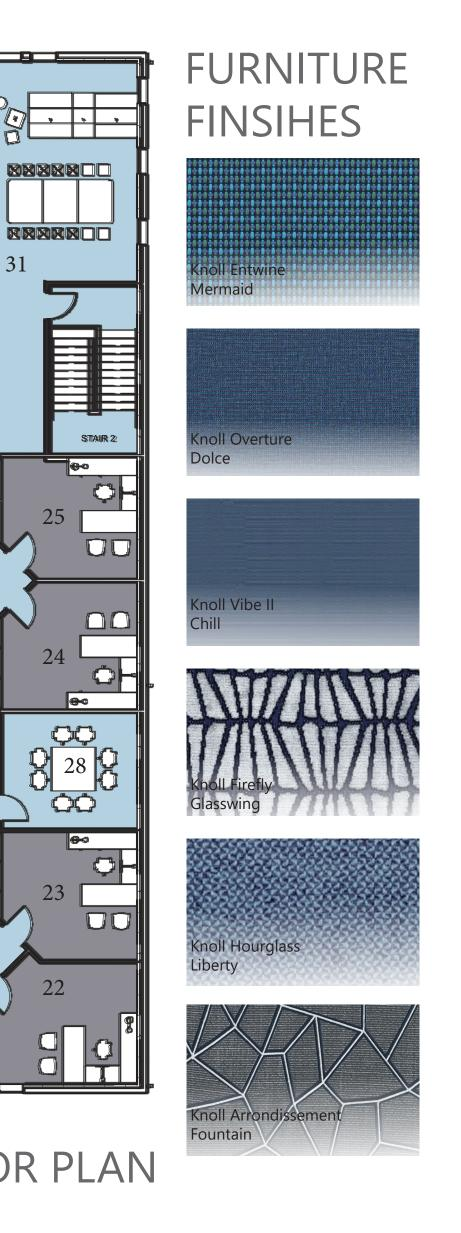
BUILDING NORTH

FIRST FLOOR PLAN

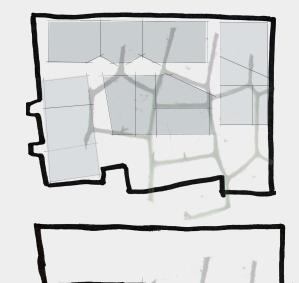
Knoll Wild Thing

Electric

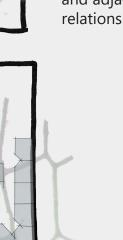




PROCESS WORK

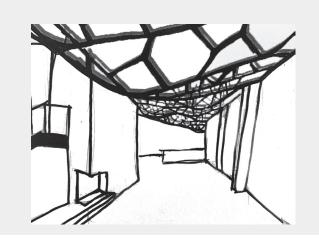



The layout of the floor plans use the trapezoid shapes of the dragonfly wings to define space and adjacency relationships





Imitating new heights, ceiling details were an important part of the beginning drawing process. Starting as loose connections, promoting collaboration, the ceiling forms began to represent stength in heavy material.





working with young girls. Dividing the spaces, to create prvacy, while keeping an open concept was thought out from the beginning of the design phase.

Creating a sense of

security and privacy is essential when




Researching Milwaukee's Common Green Darner, known for its powerful wings expressed through agility, irridescence, and trapezoid forms, the design for GLGR directly reflects the dragonfly's strong features. Agility is expressed in wayfinding, circulation paths in flooring, and strong grounding elements that create nodes for common meeting places. This agility was direct application in the processing area for distribution of merchandise to volunteers. Irridescence is captured in the illuminated ceiling details, glass curtain walls, and Filzfelt privacy panels that beam rays of light through sharing spaces. The natural forms of the dragonfly's wings are seen throughout the space and are integrated in the structure of the building through the formation of space. Natural colors of the dragonfly create the colors found in the materials and finishes of GLGR. Emphasizing energetic hues of blue and yellow in the learning spaces of the first floor and calming and professional tones in the second floor office area.

FLOORING FINISHES











Trapezoid dropped ceiling details provide sound absorption and grounding over the support staff area and guest waiting zone.

Wayfinding guides people through the space and enhances their understanding and experience.



